

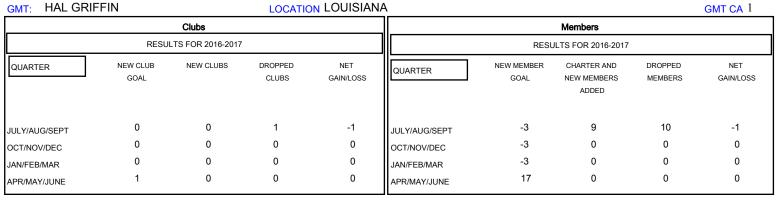
MONTHLY MEMBERSHIP PROGRESS REPORT

District 8 L

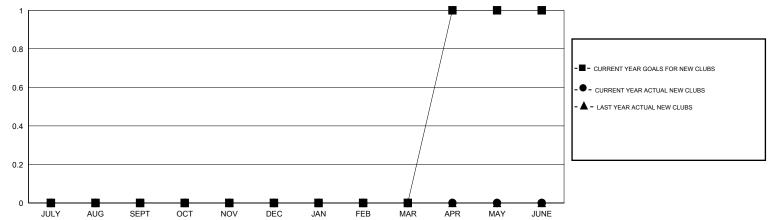
Results as of: 7/31/2016

LOCATION LOUISIANA

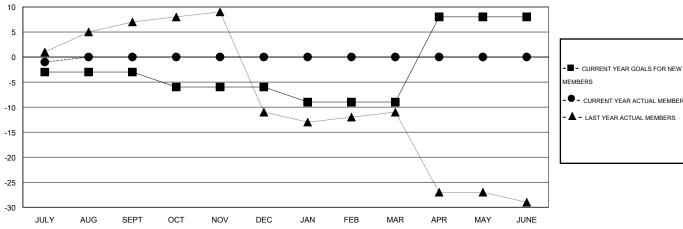
	 	1



GOALS AND ACTUAL NEW CLUBS CUMULATIVE



GOALS AND ACTUAL MEMBERS CUMULATIVE



	- ● - CURRENT YEAR ACTUAL MEMBERS			
	- ▲ - LAST YEAR ACTUAL MEMBERS			
		l		
F	RIBUTION			
		1		

DROPPED CLUBS: 1	
DROPPED MEMBERS	
DECEASED	3
CLUB CANCELLED	2
OTHER	5
TOTAL	10

6 CLUBS OF 23 ADDED 1 OR MORE NEW MEMBERS	GENDER DISTRIBUTION MALE 635 (73.92%) FEMALE 224 (26.08%)	
CLICK HERE FOR HEALTH ASSESSMENT DATA	FAMILY UNIT MEMBERS HEAD OF HOUSEHOLD NON-HEAD OF HOUSEHOLD	110 54 56